

# Kotak Gilt Fund

An open ended debt scheme investing in government securities across maturity. A relatively high interest rate risk and relatively low credit risk.

30th April 2025



#### Fund Facts

Allotment Date: 29th December, 1998

Benchmark: Nifty All Duration G-Sec Index

AUM: ₹3,895.43 crs

Exit Load: Nil. (applicable for all plans)



## Fund Manager\*

Mr. Abhishek Bisen



#### **Minimum Investment Amount**

**Initial & Additional Investment** ₹100 and any amount thereafter

Systematic Investment Plan (SIP) ₹100 and any amount thereafter

**Ideal Investments Horizon** 2 years & above



#### Risk Ratios\$

Standard Deviation: 3.68%



#### Total Expense Ratio\*\*

Regular Plan: 1.48% Direct Plan: 0.47%

#### 🖫 About Kotak Gilt Fund

- Fund invests 80% or more in G-Secs across maturities.
- Fund currently has 100% allocation to securities comprising of Central, State Governments & TREPS with zero credit risk.
- Fund is ideal for investors with investment horizon of 2 years and above.

#### (a) Portfolio Action

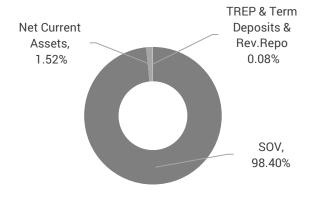
- We are maintaining the modified duration in the range of 9-12 years.
- Fed has opted to pause rate cuts during its recent policy meetings but remains open to implementing future reductions if economic data supports such measures. Initially, the market had anticipated two rate cuts for CY2025; however, expectations have now shifted to three to four cuts.
- RBI cut the repo rate by 25 bps, reducing it from 6.25% to 6%, in a bid to support the economy amid growing global headwinds stemming from sweeping tariffs and retaliatory duties imposed by US President.
- Given the growth-inflation dynamics and forward-looking projections, we expect at least 50 bps of further reporate cuts over the next six months.
- The 10-year G-Sec is expected to trade in the 6.25-6.40% range but may move toward 6% as additional rate cuts are delivered.

#### Debt Quants \*\*

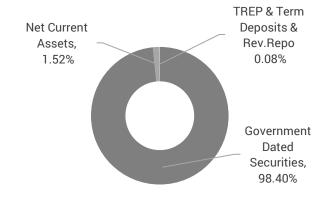
Particulars	30 <sup>th</sup> Apr 25	31st Mar 25	28 <sup>th</sup> Feb 25
Avg.Maturity(in yrs)	29.95	28.66	28.70
Modified Duration	12.16	11.66	11.53
Macaulay Duration	12.57	12.08	11.94
Yield (in %)	6.88	7.01	7.21

<sup>\*</sup>in case of semi annual YTM, it will be annualized.

## 🖰 Rating Profile^^



## Portfolio Allocation^^



## Top 10 Holdings^^

Issuer/Instrument	% to Net Assets
7.30% Central Government	40.94%
7.34% Central Government	27.55%
7.09% Central Government	16.95%
6.80% Central Government	5.12%
GS CG 06/05/2037 - (STRIPS)	0.54%

Issuer/Instrument	% to Net Assets
GS CG 25/05/2034 - (STRIPS)	0.45%
7.70% Maharashtra State Govt-Maharashtra	0.44%
GS CG 25/11/2034 - (STRIPS)	0.43%
GS CG 22/04/2039 - (STRIPS)	0.42%
GS CG 22/04/2037 - (STRIPS)	0.42%

<sup>^^</sup>Source: https://www.kotakmf.com/mutual-funds/debt-funds/kotak-gilt-fund/reg-g



্ল্লি Scheme Performance - Regular Plan Growth Option							
As on 30th April 2025	Kotak Gilt Fund - Reg - Growth	NIFTY All Duration G-Sec Index #	Alpha	CRISIL 10 Year Gilt ##	Kotak Gilt Fund - Reg - Growth (₹)	NIFTY All Duration G-Sec Index # (₹)	CRISIL 10 Year Gilt ## (₹)
Since Inception	9.04%	NA	NA	NA	97,732	NA	NA
Last 1 Year	11.78%	12.77%	-0.99%	12.58%	11,178	11,277	11,258
Last 3 Years	7.88%	9.00%	-1.11%	8.57%	12,561	12,955	12,803
Last 5 Years	6.21%	6.79%	-0.58%	5.55%	13,518	13,889	13,103

Scheme Inception date is 29/12/1998. Mr. Abhishek Bisen has been managing the fund since 15/04/2008. Different plans have different expense structure. The performance details provided herein are of Regular Plan - Growth Option. Past performance may or may not be sustained in future. All payouts during the period have been reinvested in the units of the scheme at the then prevailing NAV. Returns >= 1 year. CAGR (Compounded Annualised Growth Rate). Note: Point to Point (PTP) Returns in INR shows the value of 10,000/- investment made at inception. Source: ICRA MFI Explorer. # Name of Scheme Benchmark. ## Name of Additional Benchmark. Alpha is difference of scheme return with benchmark return.

Scheme Performance - Direct Plan Growth Option							
As on 30th April 2025	Kotak Gilt Fund - Dir - Growth	NIFTY All Duration G-Sec Index #	Alpha	CRISIL 10 Year Gilt ##	Kotak Gilt Fund - Dir - Growth (₹)	NIFTY All Duration G-Sec Index # (₹)	CRISIL 10 Year Gilt ## (₹)
Oir and Irramation	0.600/	7.60%	N I A	C 010/	07.740	04040	00 500
Since Inception	8.62%	7.69%	NA	6.81%	27,742	24,948	22,533
Last 1 Year	12.92%	12.77%	0.15%	12.58%	11,292	11,277	11,258
Last 3 Years	9.01%	9.00%	0.02%	8.57%	12,961	12,955	12,803
Last 5 Years	7.32%	6.79%	0.53%	5.55%	14,237	13,889	13,103

Scheme Inception date is 29/12/1998. Scheme Inception date for Direct Plan Growth Option is 01/01/2013. Mr. Abhishek Bisen has been managing the fund since 15/04/2008. Different plans have different expense structure. The performance details provided herein are of Direct Plan - Growth Option. Past performance may or may not be sustained in future. All payouts during the period have been reinvested in the units of the scheme at the then prevailing NAV. Returns >= 1 year. CAGR (Compounded Annualised Growth Rate). Note: Point to Point (PTP) Returns in INR shows the value of 10,000/- investment made at inception. Source: ICRA MFI Explorer. # Name of Scheme Benchmark. ## Name of Additional Benchmark. Alpha is difference of scheme return with benchmark return.

음 SIP Performance - Regular Plan Growth Option						
Monthly SIP of Rs 10,000	Since Inception	10 Years	7 Years	5 Years	3 Years	1 Year
Total amount invested (₹)	31,70,000	12,00,000	8,40,000	6,00,000	3,60,000	1,20,000
Total Value as on 30 April 2025 (₹)	1,06,47,773	17,49,412	10,92,733	7,21,484	4,13,634	1,27,558
Scheme Returns (%)	8.15	7.33	7.40	7.32	9.25	12.02
Nifty All Duration G-Sec Index Returns (%)	NA	7.85	8.08	8.18	10.43	13.05
Alpha*	NA	-0.53	-0.67	-0.86	-1.18	-1.03
Nifty All Duration G-Sec Index (₹)#	NA	17,98,641	11,19,298	7,37,132	4,20,823	1,28,194
CRISIL 10 Year Gilt Index (₹)^	NA	17,00,250	10,80,928	7,23,067	4,18,630	1,28,112
CRISIL 10 Year Gilt Index Returns (%)	NA	6.78	7.10	7.41	10.07	12.91

Scheme Inception: - December 29, 1998. The returns are calculated by XIRR approach assuming investment of Rs.10,000/- on the 1st working day of every month. Since Inception returns are assumed to be starting from the inception date of the Scheme and calculated accordingly. XIRR helps in calculating return on investments given an initial and final value and a series of cash inflows and outflows and taking the time of investment into consideration. The SIP Performance is for Regular Plan – Growth Option Different plans have different expense structure.

# Benchmark; ^ Additional Benchmark. Alpha is difference of scheme return with benchmark return. \*All payouts during the period have been reinvested in the units of the scheme at the then prevailing NAV.

Disclosures:

Source: ICRAMFI Explorer. Standard Deviation is calculated on Annualized basis using 3 years history of monthly returns.

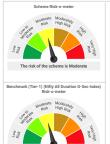
<sup>\*\*</sup>Total Expense Ratio includes applicable B30 fee and GST as on 30th April 2025

<sup>\*</sup>To Know More about Fund Managers Top 3 & Bottom 3 scheme performance,

https://www.kotakmf.com/documents/Funds\_Managed\_by\_Fund\_Managers\_Reg\_Plan%20V3 https://www.kotakmf.com/documents/Funds\_Managed\_by\_Fund\_Managers\_Direct\_Plan%20V3



### 7 Riskometer



#### **KOTAK GILT FUND**

An open ended debt scheme investing in government securities across maturity. A relatively high interest rate risk and relatively low credit risk.

This product is suitable for investors who are seeking:\*

- Income over a long investment horizon.
- Investment in sovereign securities issued by the Central and/or State Government(s) and/or reverse repos in such securities

\*Investors should consult their financial advisors if in doubt about whether the product is suitable for them

	Credit Risk → Interest Rate Risk	Relatively low (Class A)	Moderate (Class B)	Relatively High (Class C)
	Relatively low			
n.	Moderate			
	Relatively High	A-III		

For latest Riskometer, investors may refer to an addendum issued or updated on website at www.kotakmf.com

### Disclaimer |

The information contained in this (document) is extracted from different public sources. All reasonable care has been taken to ensure that the information contained herein is not misleading or untrue at the time of publication. This is for the information of the person to whom it is provided without any liability whatsoever on the part of Kotak Mahindra Asset Management Co Ltd or any associated companies or any employee thereof. We are not soliciting any action based on this material and is for general information only. Investors should consult their financial advisors if in doubt about whether the product is suitable for them before investing.

The document includes statements/opinions which contain words or phrases such as "will", "believe", "expect" and similar expressions or variations of such expressions, that are forward looking statements. Actual results may differ materially from those suggested by the forward looking statements due to risk or uncertainties associated with the statements mentioned with respect to but not limited to exposure to market risks, general and exposure to market risks, general economic and political conditions in India and other countries globally, which have an impact on the services and/or investments, the monetary and interest policies of India, inflation, deflation, unanticipated turbulence in interest rates, foreign exchange rates, equity prices or other rates or prices etc.

This is not intended for distribution or use by any person in any jurisdiction where such distribution would be contrary to local law or regulation. The distribution of it, in certain jurisdictions may be restricted or totally prohibited and accordingly, persons who come into possession of this material are required to inform themselves about, and to observe, any such restrictions. The sector(s)/ stock(s) referred, if any should not be construed as any kind of recommendation and are for information/used to explain the concept.

Past performance may or may not be sustained in future. For detailed portfolio and related disclosures for the scheme please refer our website https://www.kotakmf.com/Information/forms-and-downloads.The portfolio and its composition is subject to change and the same position may or may not be sustained in future. The fund manager may make the changes, as per different market conditions and in the best interest of the investors. view the latest complete performance details of the Scheme kindly refer to the factsheet on our website https://www.kotakmf.com/Information/forms-and-downloads.

Investors may consult their financial expert before making any investment decision.

MUTUAL FUND INVESTMENTS ARE SUBJECT TO MARKET RISKS, READ ALL SCHEME RELATED DOCUMENTS CAREFULLY.