

Kotak Overnight Fund

An open ended debt scheme investing in overnight securities. A relatively low interest rate risk and relatively low credit risk.

30th April 2025



Fund Facts

Allotment Date: 15th January 2019. Benchmark: Nifty 1D Rate Index

AUM: ₹6,608.59 crs

Exit Load: Nil (applicable for all plans)



Fund Manager*

Mr. Deepak Agrawal



Minimum Investment Amount

Initial & Additional Investment ₹100 and any amount thereafter

Ideal Investments Horizon 1 day



Risk Ratios\$

Standard Deviation: 0.09%



Total Expense Ratio**

Regular Plan: 0.16% Direct Plan: 0.08%

About Kotak Overnight Fund

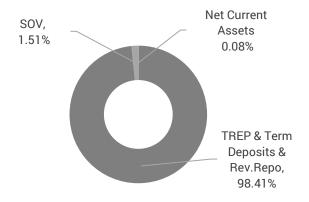
- Fund invests in overnight securities.
- Fund aims to provide reasonable returns with low risk and a high level of liquidity, through investments made primarily in overnight securities having maturity of 1 business day.

➡ Debt Quants^^

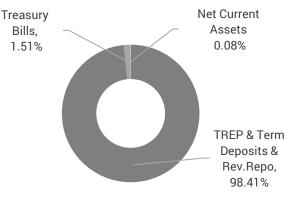
Particulars	30 th Apr 25	31st Mar 25	28 th Feb 25
Avg. Maturity (in days)	0.01	0.01	0.01
Modified Duration(in days)	0.01	0.01	0.01
Macaulay Duration(in days)	0.01	0.01	0.01
Yield (in %)	6.10	7.19	6.32

^{*}in case of semi annual YTM, it will be annualized.

🖰 Rating Profile^^



Portfolio Allocation^^



□ Top Holdings^^

Issuer/Instruments	% to Net Assets		
182 DAYS TREASURY BILL 15/05/2025	1.51%		



Scheme Performance - Regular Plan Growth Option							
As on 30th April 2025	Kotak Overnight Fund - Reg - Growth	NIFTY 1D Rate Index #	Alpha	NIFTY 1 Year T-Bill Index ##	Kotak Overnight Fund - Reg - Growth (₹)	NIFTY 1D Rate Index #(₹)	NIFTY 1 Year T-Bill Index ## (₹)
Since Inception	5.02%	5.17%	-0.15%	5.93%	13,609	13,730	14,372
Last 1 Year	6.51%	6.59%	-0.08%	7.41%	10,651	10,659	10,741
Last 3 Years	6.26%	6.40%	-0.14%	6.24%	12,001	12,049	11,995
Last 5 Years	4.97%	5.13%	-0.16%	5.45%	12,749	12,846	13,041

Scheme Inception date is 15/01/2019. Mr. Deepak Agrawal has been managing the fund since 15/01/2019. Different plans have different expense structure. The performance details provided herein are of Regular Plan - Growth Option. Past performance may or may not be sustained in future. All payouts during the period have been reinvested in the units of the scheme at the then prevailing NAV. Returns >= 1 year. CAGR (Compounded Annualised Growth Rate). Note: Point to Point (PTP) Returns in INR shows the value of 10,000/- investment made at inception. Source: ICRA MFI Explorer. # Name of Scheme Benchmark. ## Name of Additional Benchmark. Alpha is difference of scheme return with benchmark return.

Scheme Performance - Direct Plan Growth Option							
As on 30th April 2025	Kotak Overnight Fund - Dir - Growth	NIFTY 1D Rate Index #	Alpha	NIFTY 1 Year T-Bill Index ##	Kotak Overnight Fund - Dir - Growth (₹)	NIFTY 1D Rate Index #(₹)	NIFTY 1 Year T-Bill Index ## (₹)
Since Inception	5.11%	5.17%	-0.05%	5.93%	13,688	13,730	14,372
Last 1 Year	6.59%	6.59%	0.00%	7.41%	10,659	10,659	10,741
Last 3 Years	6.37%	6.40%	-0.03%	6.24%	12,038	12,049	11,995
Last 5 Years	5.08%	5.13%	-0.05%	5.45%	12,814	12,846	13,041

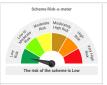
Scheme Inception date is 15/01/2019. Mr. Deepak Agrawal has been managing the fund since 15/01/2019. Different plans have different expense structure. The performance details provided herein are of Direct Plan - Growth Option. Past performance may or may not be sustained in future. All payouts during the period have been reinvested in the units of the scheme at the then prevailing NAV. Returns >= 1 year. CAGR (Compounded Annualised Growth Rate). Note: Point to Point (PTP) Returns in INR shows the value of 10,000/- investment made at inception. Source: ICRA MFI Explorer. # Name of Scheme Benchmark. ## Name of Additional Benchmark. Alpha is difference of scheme return with benchmark return. *All payouts during the period have been reinvested in the units of the scheme at the then prevailing NAV.

Source: ICRAMFI Explorer. Standard Deviation is calculated on Annualized basis using 3 years history of monthly returns.

 $https://www.kotakmf.com/documents/Funds_Managed_by_Fund_Managers_Reg_Plan\%20V3$

https://www.kotakmf.com/documents/Funds_Managed_by_Fund_Managers_Direct_Plan%20V3

Riskometer



KOTAK OVERNIGHT FUND

An open ended debt scheme investing in overnight securities. A relatively low interest rate risk and relatively low credit risk.

This product is suitable for investors who are seeking:*

- Income over a short term investment horizon.
- Investment in debt & money market securities having maturity of one business day.

*Investors should consult their financial advisors if in doubt about whether the product is suitable for them.

	Credit Risk → Interest Rate Risk	low (Class A)	Moderate (Class B)	High (Class C)
	Relatively low	A-I		
nem.	Moderate			
	Relatively High			

For latest Riskometer, investors may refer to an addendum issued or updated on website at www.kotakmf.com

Disclaimer

The information contained in this (document) is extracted from different public sources. All reasonable care has been taken to ensure that the information contained herein is not misleading or untrue at the time of publication. This is for the information of the person to whom it is provided without any liability whatsoever on the part of Kotak Mahindra Asset Management Co Ltd or any associated companies or any employee thereof. We are not soliciting any action based on this material and is for general information only. Investors should consult their financial advisors if in doubt about whether the product is suitable for them before investing.

The document includes statements/opinions which contain words or phrases such as "will", "believe", "expect" and similar expressions or variations of such expressions, that are forward looking statements. Actual results may differ materially from those suggested by the forward looking statements due to risk or uncertainties associated with the statements mentioned with respect to but not limited to exposure to market risks, general and exposure to market risks, general economic and political conditions in India and other countries globally, which have an impact on the services and/or investments, the monetary and interest policies of India, inflation, deflation, unanticipated turbulence in interest rates, foreign exchange rates, equity prices or other rates or prices etc.

This is not intended for distribution or use by any person in any jurisdiction where such distribution would be contrary to local law or regulation. The distribution of it, in certain jurisdictions may be restricted or totally prohibited and accordingly, persons who come into possession of this material are required to inform themselves about, and to observe, any such restrictions. The sector(s)/ stock(s) referred, if any should not be construed as any kind of recommendation and are for information/used to explain the concept.

Past performance may or may not be sustained in future. For detailed portfolio and related disclosures for the scheme please refer our website https://www.kotakmf.com/Information/forms-and-downloads. The portfolio and its composition is subject to change and the same position may or may not be sustained in future. The fund manager may make the changes, as per different market conditions and in the best interest of the investors. To view the latest complete performance details of the Scheme kindly refer to the factsheet on our website https://www.kotakmf.com/Information/forms-and-downloads.

Investors may consult their financial expert before making any investment decision.

^{**}Total Expense Ratio includes applicable B30 fee and GST as on 30th April 2025

^{*}To Know More about Fund Managers Top 3 & Bottom 3 scheme performance,